



# Report No. 8: Week ending 29 May 2022

### **Overview**

In 2022, the Victorian Sentinel Practice Influenza Network (VicSPIN), will report on influenza, SARS-CoV-2 and other respiratory viruses circulating in the community.

#### The 2022 influenza season so far

Influenza-like illness (ILI) activity is currently within the average threshold for this week with 7.4 ILIs per 1000 patients seen.

The number of notified cases of laboratory confirmed influenza is **over 232 times higher** than the number notified by the same time in 2021 but only marginally higher than the number in 2019 prior to the COVID pandemic. **Most** notified cases have been **type A (99.9%)** (25% of type A cases are aged less than 10 years and 7% aged 65 years and over), **three cases have been type B** and **three cases have been type B**.

Six swabs were received from VicSPIN this week.

One swab tested positive for influenza.

## The 2022 SARS-CoV-2 case numbers so far

The number of routinely notified COVID-19 cases based on PCR and RAT testing so far in 2022 is 1,703,739 cases.

The number notified by the same time in 2021 was 218 cases.

There have been **70,417 cases** reported in the past week.

There have been **21,032,772** PCR tests to date. The total number of rapid antigen tests (RATs) conducted is unknown.

Two of the six swabs received from VicSPIN this week tested positive for SARS-CoV-2.





Figure 1. Routinely notified influenza cases and VicSPIN ILI consultation proportions, Victoria, 2015 – 2022

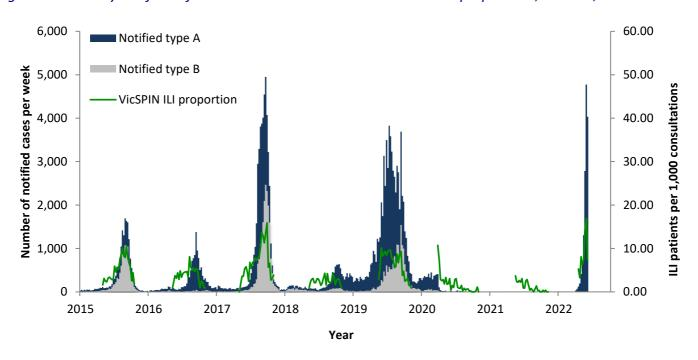
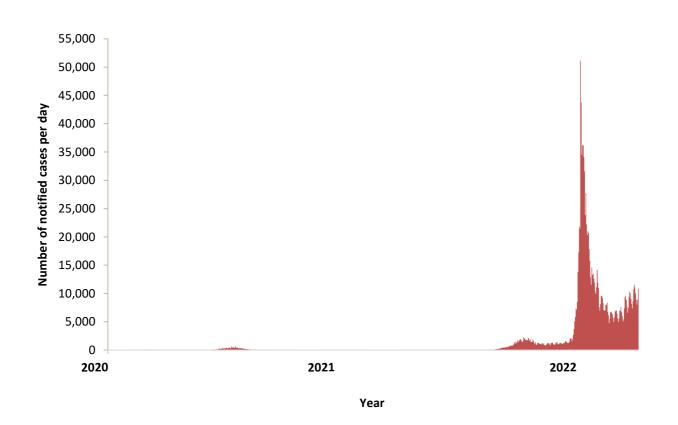


Figure 2. Daily routinely notified SARS-CoV-2 cases based on PCR and RAT testing, Victoria, 2020 – 2022







### **Victorian Sentinel Practice Influenza Network**

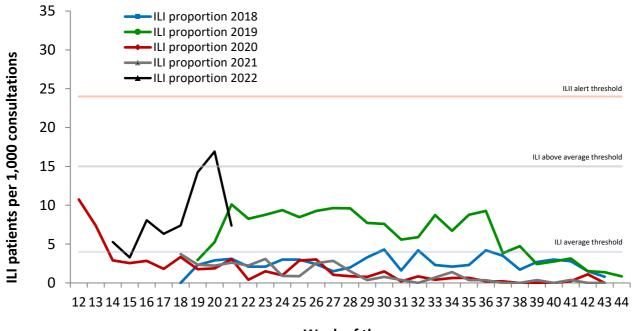
- The ILI proportion measured by VicSPIN for this week is **within** the average activity threshold with **7.4 ILI cases per 1,000 patients seen**. (Figures 1 & 3, and Table 1)
- Six swabs were received from VicSPIN this week. (Figure 4 and Table 1)
- One swab tested positive for influenza. (Figure 4 and Table 1)
- Two swabs tested positive for SARS-CoV-2. (Figure 4 and Table 1)

Table 1. Summary of reporting from general practice sentinel sites, week ending 29 May 2022.\*

	Week	Year-to-date
Number (%) of general practitioners reporting	28# (100%)	
Total patients seen	2,035	13,379
Total patients with ILI	15	114
Consultation rate for ILI (per 1,000 patients)	7.4	8.5
Number of specimens received	6	44
Number (%) positive for influenza	1 (16.7%)	18 (40.1%)
Number (%) positive for SARS-CoV-2	2 (33.3%)	6 (13.6%)

<sup>\*</sup> These numbers are subject to change as data are processed and updated.

Figure 3. VicSPIN ILI consultation proportions, Victoria, 2018 – 2022



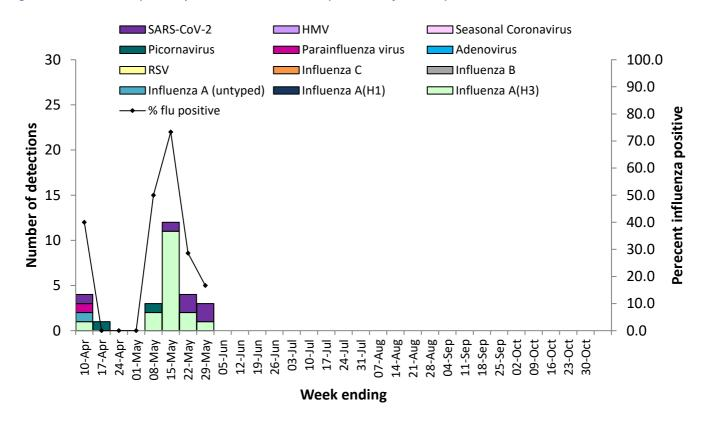
Week of the year

<sup>&</sup>lt;sup>#</sup>Two additional GPs have joined the VicSPIN program this week.





Figure 4. VicSPIN respiratory virus detections and percent influenza positive, Victoria, 2022



## Observations from other influenza and SARS-CoV-2 surveillance systems

## Notified cases of laboratory confirmed influenza and SARS-CoV-2

- The number of notified cases of laboratory confirmed influenza for this week is 4,036 (Table 2).
- A total of 14,425 cases of laboratory confirmed influenza have been processed so far in 2022, over 232-fold increase on the number notified by the same time in 2021 but only slightly higher than the number in 2019, prior to the COVID pandemic (Figure 1 and Table 2).
- Year to date, 99.9% of notified cases have been type A (25% of Type A cases are aged less than 10 years and 7% aged 65 years and over), three cases has been type B and three cases has been type A and B.
- The number of total SARS-CoV-2 cases for this week is 70,417 (Table 2).
- A total of 1,703,739 probable and confirmed SARS-CoV-2 cases have been notified so far in 2022 compared with 218 for the same in 2021 (Table 2)
- There have been 21,032,772 PCR tests to date. The total number of rapid antigen tests (RATs) conducted is unknown
- These numbers are subject to change as data are processed and uploaded.

Table 2. Summary of notified influenza and SARS-CoV-2 cases, week ending 29 May 2022.

	Week	2022 Year-to-date	2021 Year-to-date	2019 Year-to-date
Notified influenza cases	4,036	14,425	62	13443
Notified SARS-CoV-2 cases	70,417	1,703,739	218	N/A




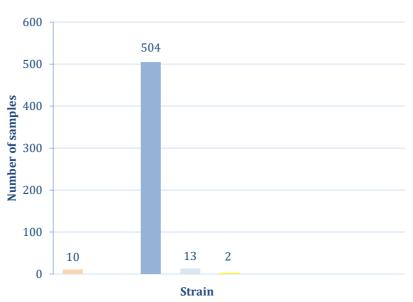


## World Health Organization Collaborating Centre for Reference and Research on Influenza

- The strains included in the 2022 egg-based Southern Hemisphere seasonal influenza quadrivalent vaccines are: A/Victoria/2570/2019 (H1N1)pdm09-like virus, A/Darwin/9/2021 (H3N2)-like virus, B/Austria/1359417/2021-like (B/Victoria lineage) virus and B/Phuket/3073/2013-like (B/Yamagata lineage) virus.
- The strains included in the 2022 cell-based Southern Hemisphere seasonal influenza quadrivalent vaccines are: A/Wisconsin/588/2019 (H1N1)pdm09-like virus, A/Darwin/9/2021 (H3N2)-like virus, B/Austria/1359417/2021-like (B/Victoria lineage) virus and B/Phuket/3073/2013-like (B/Yamagata lineage) virus.
- A total of 527 Victorian isolates has been strain-typed by the WHO to date. (Fig. 5)

Figure 5. Victorian influenza isolates typed by haemagglutination inhibition assay, samples collected year-to-date, 2022.





- \* Insufficient titre for HI means viruses were unable to be characterised in the HI assay.
- N.B. A/Darwin/6/2019 is the cell equivalent of A/Darwin/9/2021 H3N2 vaccine strain.
- No isolates have shown resistance to zanamivir or oseltamivir, among the 626 Australian isolates tested so far in 2022.